"IF HOLLYWOOD COULD MAKE SMOKING COOL, IT'S INTERESTING TO SEE WHAT IT **COULD DO FOR CYCLING."**



Why Is a 'Mad Men' Producer Riding His Bike to the Emmys?



Matthew Weiner and Tom Smuts

Courtesy of Peter Smuts



Ed Begley, Jr. 🥝 @edbeglevir

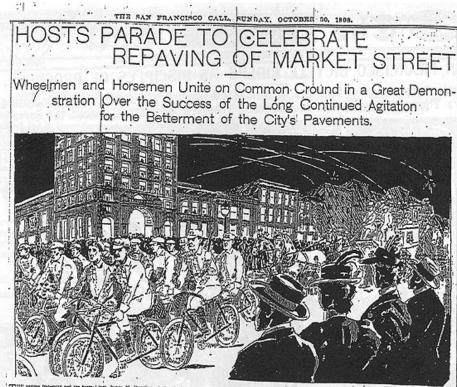


Never mind the rain. I'm riding my bike to the @TheAcademy Awards. Pardon the helmet hair.



THE FIRST BIKE BOOM





The presence of the larger and the larger of the larger of the presence of the







the MIGHTY CHRYSLER for 1957



most glamorous car in a generation



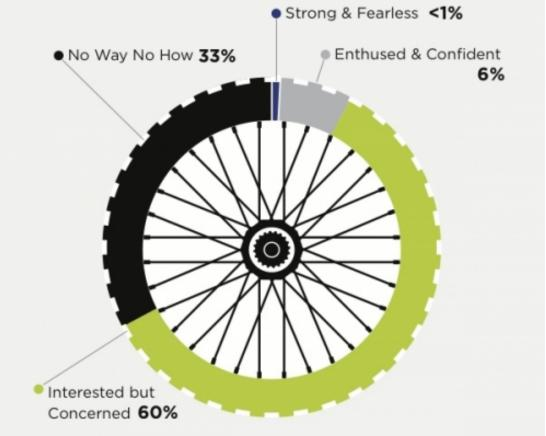




TOP U.S. CITIES FOR BIKE COMMUTING

	RAN		RAN		RAN		RAN		RAN	
	K	2014	K	2013	K	2012	K	2011	K	2010
Portland	1	7.2%	1	5.9%	1	6.1%	1	6.3%	1	6.0%
Minneapolis	2	4.6%	4	3.7%	2	4.5%	3	3.4%	3	3.5%
San Francisco	3	4.4%	3	3.8%	5	3.8%	4	3.4%	4	3.5%
Washington, DC	4	3.9%	2	4.5%	3	4.1%	5	3.2%	5	3.1%
Oakland	5	3.7%	8	3.0%	8	2.7%	6	3.1%	10	1.8%
Seattle	6	3.7%	6	3.5%	4	4.1%	2	3.5%	2	3.6%
New Orleans	7	3.6%	5	3.6%	10	2.4%	9	2.3%	11	1.8%
Tucson	8	3.4%	7	3.4%	7	2.8%	7	2.8%	6	3.0%
Denver	9	2.5%	12	2.0%	6	2.9%	8	2.4%	8	2.2%
Boston	10	2.4%	13	2.0%	13	2.0%	14	1.7%	16	1.4%
Pittsburgh	11	2.0%	10	2.2%	17	1.4%	18	1.4%	13	1.6%
Татра	12	1.9%	21	1.2%	19	1.4%	15	1.5%	9	1.9%
Sacramento	13	1.9%	11	2.2%	9	2.6%	10	2.2%	7	2.5%
SOURCEIUSaCEN	ISU₽4	1.9%	9	2.3%	11	2.3%	12	1.8%	12	1.8%

4 TYPES OF TRANSPORTATION BICYCLISTS



DESIGNING FOR COMFORT

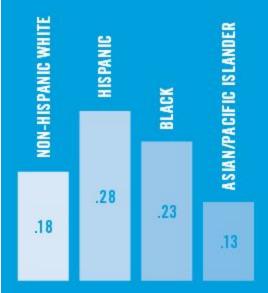


WHO RIDES?

Bicycling is growing fastest among African Americans, Latinos and Asian Americans, rising from 16% of bike trips in 2001 to 23% in 2009

> New Report: bit.ly/lavt705 #pedalingequity

NO U.S. ETHNIC GROUP HAS MORE At stake in improving bike safety than latinos



Age-adjusted biking deaths per 100,000 population, 1999-2011⁶

Photo: Ed Hernande Credit: Liz Clayman

WHO RIDES?



89% of young adults (aged 18-29) have a positive view of bicyclists 75% agree better biking benefits their community New Report: bit.ly/lavt705 #pedalingequity Photo: Laura Solis and Ayesha McG Credit: Liz Clayman